

SONOREX SONOPULS

High-power ultrasound in laboratories



Cleaning Degassing Emulsifying Cell disruption Homogenizing Sample preparation







How does ultrasound work

Vibrations at frequencies exceeding 18 kHz (18,000 vibrations per second) are called ultrasound. As a result of these vibrations millions of smallest vacuum bubbles are formed in liquids. They implode during the high pressure phase and create highly effective pressure waves. This process is called cavitation and causes the removal of dirt particles from the objects to be cleaned. Lower frequencies of approx, 20 kHz which are applicable in cell disruption, produce bubbles with larger diameters and stronger pressure waves than higher frequencies of approx. 35 kHz which are used for intense but gentle cleaning. The HF generator converts the mains frequency into the corresponding frequency of the ultrasonic bath. This frequency is transformed into mechanical vibrations by transducers underneath the tank.Ultrasound is transmitted to the liquid in the bath. All ultrasonic baths (except DK-units) use **SweepTec**[®] – a special frequency modulation around on optimally fixed operating point. A very homogeneous and even ultrasonic field is achieved.

Advantages of ultrasonic cleaning

Ultrasonic cavitation removes dirt rapidly from items, thoroughly and deep from pores, even from difficult to reach places such as cavities or holes.

Ultrasound cleans only in a few minutes and exceeds in its efficiency other cleaning methods. Ultrasonic cleaning is also gentle because even slight damage like scratches are eliminated.

Advantages in process engineering and sonochemistry

Cavitation not only can be used for various purposes, but a very fine emulsion of oil and water can be produced by ultrasonic application. Compared to other manufacturing processes this emulsion is more stable. For sonochemical processes in an ultrasonic bath, the reaction vessel should have a thin bottom. Thus, the ultrasonic energy is radiated directly and effectively into the reaction vessel.

How to select the proper unit

SONOREX ultrasonic baths work with the intense cleaning frequency of 35 kHz. Size and number of objects to be cleaned determine size of the ultrasonic bath. When selecting the unit, dimensions of the accessories, e. g. baskets have to be considered. To avoid overloading, it is recommended to choose a slightly larger unit. This also allows additional applications at a later stage.

Should an ultrasonic unit have a heating

Warm cleaning solutions reduce the cleaning time; dirt is removed faster. Units with heaters are the preferred choice for cleaning processes in laboratories. Disinfectant solutions must not be warmed-up because protein coagulation starts at a temperature of 40 °C (104° F) and this poses an obstacle for some cleaning and all disinfection processes. Therefore, units without heaters are recommended for these applications.

What kind of accessories should be used

Objects to be cleaned and reaction vessels must not be placed on the tank bottom. Insert baskets avoid scratching either the parts to be cleaned or the tank bottom. Beakers are placed into positioning lids and are used for cleaning of small objects or when working with aggressive solutions.

Which cleaning agents are appropriate

TICKOPUR and STAMMOPUR cleaning and disinfectant agents are especially developed for application in SONOREX ultrasonic baths. Water without any cleaning agent does not clean.

Household detergents as well as DI-water should never be used. It is necessary to use plastic insert tubs, when working with acids or removing acid residues. Flammable liquids must not be used directly in the ultrasonic tank.

BANDELIN electronic, a family-owned mid-sized company, is located in the capital of Germany – Berlin. The company has 60 years of experience in ultrasound technology. Development and manufacture of ultrasonic devices and disinfectant and cleaning agents are carried out in Berlin. A high vertical range of manufacture, modern production lines and a high-motivated staff guarantee a high quality of the products. The customers can buy everything from one-hand. Ultrasonic devices are in use in nearly all branches like industry, maintenance, service, medical, pharmaceutical and dental fields as well as laboratories.

The brand names SONOREX, SONOPULS and SONOMIC are equated with ultrasound from experts.

The most important product groups are:

- SONOREX Ultrasonic cleaning devices
- SONOPULS Ultrasonic homogenisers
- SONOREX Ultrasonic reactors
- SONOMIC Ultrasonic cleaning device for rinseable keyhole surgery instruments
- ultraPuls Ultrasonic therapy devices
- STAMMOPUR and TICKOPUR Disinfection and cleaning agents

All products are CE marked, also as medical devices according to Medical Device Directive (MDD), and classified to UMDNS™, too.





Overview on SONOREX ultrasonic baths











| MINTRE | 1X DI | GITAL | 10 1 | ų. | | | | - 18 | BAN | |
|----------------|-------|-------|------|----|--------|---|---|------|-----|---|
| 11 | | - | | | ana an | | | 0 | | - |
| ET.M.F 2110 | 1 | 2 | 3 | 4 | 5 | 6 | 7 | 8 | 9 | 0 |

| Series | DIGITEC | SUPER | DIGITAL 10 P |
|---|--|---------------------------------------|-----------------------------------|
| Fetures | DT | RK | DK |
| Tank volume (litres) | 0.9 – 90.0 | 0.9 – 90.0 | 3.0 – 28.0 |
| Control elements | push-buttons | turning knobs | push-buttons |
| Time setting (min) | 1 – 30, continuous operation∞ | 1 – 15, continuous operation∞ | 1 – 99, continuous operation ∞ |
| Safety shut-down | after 12 hours | no | no |
| Heating | optional, version "H" | optional, H-Version | yes |
| Heating, thermostatically adjustable | 20 – 80 °C | 30 – 80 °C RK 31 H: 65 °C fixed | 20 – 80 °C |
| Excess temperature signal | yes | no | no |
| Protection against delay in boiling | yes, optionally switch-on | no | no |
| Setting accuracy of bath temperature | ± 3.5 K | ± 5 K | ± 1 K |
| Thickness of stainless steel tank material version "C" | 0.8 mm. AISI 314 2 mm. AISI 316 Ti | 0.8 mm. AISI 304 2 mm. AISI 316 Ti | 0.8 mm. AISI 304 - |
| Marking of filling level for safe dosage | yes | yes | yes |
| Hard chromium-plated | DT 102 H / H-RC | RK 102 H | no |
| Warranty period (years) | 2, DT 102 H = 3 | 2, RK 102 H = 3 | 2 |
| One-piece drain, welded | yes, from DT 102 H | yes, from RK 102 H | yes, from DK 156 BP |
| Liquid protection | protected against spray | drip-proof | protected against spray |
| Degree of protection | IP 33 | IP 32 | IP 33 |
| Ultrasonic frequency (kHz) | 35 | 35 | 35 |
| Sweep – SweepTec® | yes | yes | no |
| Power settubg | no | no | yes |
| PCT-transducers (PCT = lead circonate titanate) | yes | yes | yes |
| Fast degassing | yes | no | yes |
| Mains supply 230 V~, 50/60 Hz | yes | yes | yes |
| alternatively: mains supply 115 V~, 50/60 Hz | yes | yes | no |
| Data memory | no type H-RC: WINSONIC [®] software | no | 10 programs |
| Interface | RS 232, type H-RC | no | no |
| PC software | yes | no | no |
| CE marked as medical device | yes, except for DT 1050 CH | yes, except for RK 1050 / CH | no |

For units with larger volumes (SONOREX TECHNIK), see last page.

SONOREX DIGITEC

Digital high-power ultrasonic baths with fast degassing

Applications:

- Cleaning of technical glassware like burettes, pipettes, petri dishes and laboratory flasks
- disinfection and cleaning at the same time
- Degassing of beer samples for analysis of alcohol contents, original worth, colour, pH value
- Degassing of food samples from cans for analysis of stannous contents
- Extraction of quaternary ammonium compounds (QAC) of wood
- Extraction of herbs samples for determination of aflatoxines (causing mold decay on food)
- Extraction of soil samples for determination of hydrocarbons
- Test method for freeze-thaw resistance of concrete: CDF test – through sonication, loosely adhering scaled particles are removed from surface





| Internal tank dimensions (I x w x d) mm | Capacity litres | Туре | Code No. | External dimensions (I x w x h) mm | Drain ball valve | Ultrasonic peak output * W | HF output W _{eff} | Heating power W | Current consump- tion A | Weight net kg |
|--|--------------------|--------------------------------|----------------------|---|------------------------|-------------------------------------|----------------------------------|-----------------------|----------------------------------|---------------------|
| 190 × 85 × 60 | 0.9 | DT 31 DT 31 H | 3200 3220 | 205 × 100 × 170 | - | 240 240 | 30 30 | - 70 | 0.2 0.5 | 1.8 1.9 |
| 150 × 140 × 100 | 1.8 | DT 52 DT 52 H | 3205 3225 | 175 × 165 × 230 | - | 240 240 | 60 60 | - 140 | 0.3 0.9 | 2.6 2.9 |
| 240 × 140 × 100 | 3.0 | DT 100 DT 100 H DT 102 H | 3210 3230 3235 | 260 × 160 × 250 | - - G ¼ | 320 320 480 | 80 80 120 | - 140 140 | 0.4 1.0 1.2 | 3.4 3.6 4.3 |
| 240 × 140 × 150 | 4.0 | DT 103 H | 3201 | 260 × 160 × 310 | G ¼ | 560 | 140 | 200 | 1.5 | 4.6 |
| Ø 240 × 130 | 5.6 | DT 106 | 3270 | Ø 265 × 270 | G ¼ | 480 | 120 | - | 0.6 | 5.5 |
| 500 × 140 × 100 | 6.0 | DT 156 | 3275 | 530 × 165 × 245 | G ¼ | 640 | 160 | - | 0.7 | 6.1 |
| 500 × 140 × 150 | 9.0 | DT 156 BH | 3221 | 530 × 165 × 300 | G ¼ | 860 | 215 | 600 | 3.6 | 7.3 |
| 300 × 150 × 150 | 5.5 | DT 255 DT 255 H | 3215 3240 | 325 × 175 × 295 | G ¼ G ¼ | 640 640 | 160 160 | - 280 | 0.7 2.0 | 5.2 5.3 |
| 300 × 240 × 150 | 9.7 | DT 510 DT 510 H | 3245 3206 | 325 × 265 × 305 | G ½ G ½ | 640 640 | 160 160 | - 400 | 0.7 2.5 | 7.0 7.6 |
| 300 × 240 × 200 | 13.0 | DT 512 H | 3226 | 325 × 265 × 350 | G ½ | 860 | 215 | 400 | 2.7 | 8.0 |
| 325 × 300 × 150 | 13.5 | DT 514 DT 514 H | 3250 3211 | 355 × 325 × 305 | G ½ G ½ | 860 860 | 215 215 | - 600 | 1.0 3.6 | 8.2 8.8 |
| 325 × 300 × 200 | 18.7 | DT 514 BH | 3216 | 355 × 325 × 385 | G 1⁄2 | 860 | 215 | 600 | 3.6 | 9.8 |
| 500 × 300 × 200 | 28.0 | DT 1028 DT 1028 H | 3255 3231 | 535 × 325 × 400 | G ½ G ½ | 1200 1200 | 300 300 | - 1300 | 1.4 7.0 | 14.3 14.7 |
| 500 × 300 × 300 | 45.0 | DT 1028 CH | 3266 | 540 × 340 × 500 | G ½ | 1200 | 300 | 1450 | 7.7 | 23.7 |
| 600 × 500 × 300 | 90.0 | DT 1050 CH | 3271 | 640 × 540 × 530 | G ½ | 2400 | 600 | 1950 | 11.1 | 37.0 |

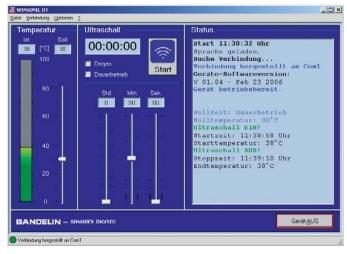
*4 times higher than HF output caused by modulation of ultrasound – SweepTec®

SONOREX DIGITEC DT...-RC

High-power ultrasonic baths with infrared interface for process documentation

Applications:

- Degassing of liquids
- Acceleration of suspending processes
- Emulsifying
- Sample preparation for analysis



status screen



WINSONIC® DT remote control

- The PC program is designed for operating systems MICROSOFT[®] WINDOWS[®]2000 and MICROSOFT[®] WINDOWS[®] XP in connection with the infrared adapter IR 1 allowing a comfortable operation and monitoring of DIGITEC DT ... RC ultrasonic baths.
- The status sreen gives an updated overview on the working conditions.
- Start time and stop time as well as the respective bath temperature are automatically collected in log files. This way, a documentation of the process is possible for quality assurance.

WINSONIC® DT remote control

consisting of: software and infrared adapter IR 1

Code No. 3090

Interface for automation of laboratories

- RS 232 data interface to the laboratory PC allows processing of individual control tasks and integration into an automated laboratory line.
- Infrared adapter IR 1 is necessary for connection.
- Data log is disclosed and described in a detailed information for use.

| Internal tank dimensions (I x w x d) mm | Capacity litres | Туре | Code No. | External dimensions (I x w x h) mm | Drain ball valve | Ultrasonic peak output * W | HF output W _{eff} | Heating power W | Current consump- tion A | Weight net kg |
|--|--------------------|--------------|-------------|---|------------------------|-------------------------------------|----------------------------------|-----------------------|----------------------------------|---------------------|
| 240 × 140 × 100 | 3.0 | DT 102 H-RC | 3071 | 260 × 160 × 250 | G ¼ | 480 | 120 | 140 | 1.2 | 4.3 |
| 300 × 150 × 150 | 5.5 | DT 255 H-RC | 3081 | 325 × 175 × 295 | G ¼ | 640 | 160 | 280 | 2.0 | 5.3 |
| 300 × 240 × 150 | 9.7 | DT 510 H-RC | 3091 | 325 × 265 × 305 | G 1⁄2 | 640 | 160 | 400 | 2.5 | 7.6 |
| 325 × 300 × 200 | 18.7 | DT 514 BH-RC | 3095 | 355 × 325 × 385 | G ½ | 860 | 215 | 600 | 3.6 | 9.8 |

*4 times higher than HF output caused by modulation of ultrasound – SweepTec®

SONOREX SUPER

Analogous high-power ultrasonic baths - easy to operate



Applications:

- Cleaning of
 - technical glassware like burettes, pipettes, petri dishes and laboratory flasks
 - analysis sieves up to 400 mm diameter
 - medical instruments
 - metal parts of all kinds
 - electronic components
- Degassing of liquids to determine concentration
- Acceleration of suspending processes
- Disinfecting and cleaning at the same time
- Production of emulsions
- Preparation of samples for analysis,
 e. g. analysis of hair



| Internal tank dimensions (I x w x d) mm | Capacity litres | Туре | Code No. | External dimensions (I x w x h) mm | Drain ball valve | Ultrasonic peak output * W | HF output W _{eff} | Heating power W | Current consump- tion A | Weight net kg |
|--|--------------------|--------------------------------|-------------------|---|------------------------|-------------------------------------|----------------------------------|-----------------------|----------------------------------|---------------------|
| 190 × 85 × 60 | 0.9 | RK 31 RK 31 H | 329 044 | 205 × 100 × 170 | - | 240 240 | 30 30 | - 70 | 0.2 0.5 | 1.8 1.9 |
| 150 × 140 × 100 | 1.8 | RK 52 RK 52 H | 311 164 | 175 × 165 × 225 | - | 240 240 | 60 60 | - 140 | 0.3 0.9 | 2.6 2.9 |
| 240 × 140 × 100 | 3.0 | RK 100 RK 100 H RK 102 H | 301 312 303 | 260 × 160 × 250 | - - G ¼ | 320 320 480 | 80 80 120 | - 140 140 | 0.4 1.0 1.2 | 3.4 3.6 4.3 |
| 240 × 140 × 150 | 4.0 | RK 103 H | 326 | 260 × 160 × 310 | G ¼ | 560 | 140 | 200 | 1.5 | 4.3 |
| Ø 240 × 130 | 5.6 | RK 106 | 306 | Ø 265 × 270 | G ¼ | 480 | 120 | - | 0.6 | 5.5 |
| 500 × 140 × 100 | 6.0 | RK 156 | 305 | 530 × 165 × 245 | G ¼ | 640 | 160 | - | 0.7 | 6.1 |
| 500 × 140 × 150 | 9.0 | RK 156 BH | 646 | 530 × 165 × 300 | G ¼ | 860 | 215 | 600 | 3.6 | 7.3 |
| 300 × 150 × 150 | 5.5 | RK 255 RK 255 H | 3066 316 | 325 × 175 × 305 | G ¼ G ¼ | 640 640 | 160 160 | - 280 | 0.7 2.0 | 5.2 5.3 |
| 300 × 240 × 150 | 9.7 | RK 510 RK 510 H | 327 321 | 325 × 265 × 305 | G ½ G ½ | 640 640 | 160 160 | - 400 | 0.7 2.5 | 7.0 7.6 |
| 300 × 240 × 200 | 13.0 | RK 512 H | 795 | 325 × 265 × 350 | G 1⁄2 | 860 | 215 | 400 | 2.7 | 8.0 |
| 325 × 300 × 150 | 13.5 | RK 514 RK 514 H | 277 207 | 355 × 325 × 305 | G ½ G ½ | 860 860 | 215 215 | - 600 | 1.0 3.6 | 8.2 8.8 |
| 325 × 300 × 200 | 18.7 | RK 514 BH | 263 | 355 × 325 × 385 | G 1⁄2 | 860 | 215 | 600 | 3.6 | 9.8 |
| 500 × 300 × 200 | 28.0 | RK 1028 RK 1028 H | 322 324 | 535 × 325 × 400 | G ½ G ½ | 1200 1200 | 300 300 | - 1300 | 1.4 7.0 | 14.3 14.7 |
| 500 × 300 × 300 | 45.0 | RK 1028 C | 661 | 540 × 340 × 500 | G ½ | 2000 | 500 | - | 2.2 | 24.6 |
| 500 × 300 × 300 | 45.0 | RK 1028 CH | 143 | 540 × 340 × 500 | G 1⁄2 | 1200* | 300 | 1450 | 7.7 | 23.7 |
| Ø 500 × 195 | 39.5 | RK 1040 | 319 | Ø 540 × 500 | G 1⁄2 | 1200 | 300 | - | 1.4 | 20.5 |
| 600 × 500 × 200 | 58.0 | RK 1050 | 323 | 655 × 535 × 425 | G 1⁄2 | 2400 | 600 | - | 2.7 | 31.0 |
| 600 × 500 × 300 | 90.0 | RK 1050 CH | 184 | 640 × 540 × 530 | G 1⁄2 | 2400* | 600 | 1950 | 11.1 | 37.0 |

*4 times higher than HF output caused by modulation of ultrasound - SweepTec®

SONOREX DIGITAL 10 P

Programmable high-power ultrasonic baths with power setting, fast degassing and 10 program data memory

Applications:

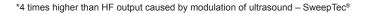
- Degassing of solvents for HPLC
- Accelerating of chemical reactions
- Mixing of plasma and sera
- Emulsifying
- Homogenizing of samples for residue analysis in vegetarian food
- Preparation for pollutant analysis of drinking or drain water
- Preparation of liposomes in cosmetics and pharmacy
- Preparation of samples for analysis of THC-content in canabis

Exact settings of all parameters guarantees reproducible results. Automatic storage of time, temperature and power when switching off.

Settings parameter

| Time Settings between 1 to 99 min and continuous operation. Interruption is possible at any time. Display of remaining time. | Temperature Heating adjustable between 20 to 80 °C (68 to 176° F). Display REAL: Bath temperature Display SELECT: Required temperature Integrated thermometer, accuracy ± 1 K |
|--|--|
| Power | DEGAS |
| Settings from 10 to 100 %. Microprocessor controlled. | Rapid degassing of liquids. |
| Power constancy guarantees exact reproducibility. | Higher degassing rates in HPLC-technique. |

| Internal tank dimensions (I x w x d) mm | Capacity litres | Туре | Code No. | External dimensions (I x w x h) mm | Drain ball valve | Ultrasonic peak output W | HF output W _{eff} | Heating power W | Current consump- tion A | Weight net kg |
|--|--------------------|-----------|-------------|---|------------------------|-----------------------------------|----------------------------------|-----------------------|----------------------------------|---------------------|
| 240 × 140 × 100 | 3.0 | DK 102 P | 780 | 260 × 160 × 250 | - | 480 | 120 | 140 | 1.2 | 4.5 |
| 500 × 140 × 150 | 9.0 | DK 156 BP | 781 | 530 × 165 × 300 | G ¼ | 720 | 180 | 600 | 3.4 | 7.6 |
| 300 × 150 × 150 | 5.5 | DK 255 P | 782 | 325 × 175 × 295 | G ¼ | 640 | 160 | 280 | 2.0 | 6.0 |
| 300 × 240 × 200 | 13.0 | DK 512 P | 783 | 325 x 265 × 350 | G ½ | 820 | 205 | 400 | 2.7 | 8.8 |
| 325 × 300 × 200 | 18.7 | DK 514 BP | 784 | 355 × 325 × 385 | G ½ | 860 | 215 | 600 | 3.6 | 10.2 |
| 500 × 300 × 200 | 28.0 | DK 1028 P | 786 | 535 × 325 × 400 | G ½ | 1200 | 300 | 1300 | 7.0 | 15.2 |







SONOREX Accessories



Lid D

stainless steel, to protect the liquid from outside dirt. Condensation water runs back into the tank.



PD 04

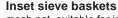
DD 06

PD 06

SD 06

EB 05

ES 4



mesh net, suitable for inset beakers. KD 0 stainless steel, diameter 75 mm PD 04 plastic, diameter 60 mm

Inset beakers

for indirect cleaning of small parts. Suitable for DE/ES SD 06, glass 600 ml PD 06, plastic 600 ml EB 05, stainless steel 600 ml diameter 85 mm, 100 mm deep, with retaining ring and lid DD 06. SD 09, glass with ring 1000 ml

Suitable for DE 08 SD 04, glass, 400 ml SD 05, glass, 600 ml KB 04, plastic, 400 ml with ring

Positioning lids DE

| stainless steel, for | inset beakers |
|----------------------|---------------|
| SD 06, PD 06, EB | 05 and SD 09: |
| DE 52 | for 1 beaker |
| DE 100/6/255 | for 2 beakers |
| DE 156/510/514 | for 4 beakers |
| | |

Beaker holder ES 4

stainless steel, for 4 inset beakers SD 06, PD 06, EB 05, SD 09 -



Insert tubs KW plastic, non-perforated and with lid. For working with chemicals that corrode the stainless steel oscillating

tank. Insert tubs KW are made of PP, except for KW 3/5 made of PE. Stable up to a temperature of 80 °C (176° F) in water and up to 60 °C (140° F) in acids.



in ultrasonic baths of a larger size for optimum ultrasonic power.

Appropriate accessories facilitate ultrasonic application and simultaneously protect oscillating tank and parts to be cleaned. Objects to be cleaned or vessels must not be placed onto the tank bottom!

| < | | | | |
|----------------------------|-------------------|----------------|--------------------|-------------------|
| Туре | RK 31 / H | RK 52 / H | RK 100 / H | RK 103 H |
| | DT 31 / H | DT 52 / H | RK 102 H, DK 102 P | DT 103 H |
| | | | DT 100 / H | |
| Accessories | | | DT 102 H / H-RC | |
| Lids, s/s | D 08 | D 52 | D 100 | D 100 |
| Insert baskets, s/s | K 08 | K 1 C | K 3 C | K 3 CL |
| l × w × h (mm) | 170 × 65 × 50 | 120 × 110 × 40 | 200 × 110 × 40 | 200 × 110 × 40 |
| Insert baskets, plastic | | PK1C | PK 2 C | PK 3 C |
| l×w×h (mm) | - | 90 × 90 × 66 | 187 × 90 × 56 | 187× 90 × 56 |
| Utensil holders | | GH 1 | GH 1 | GH 1 |
| l × w × d (mm) | - | 129 × 117 | 129 × 117 | 129 × 117 |
| Insert tubs | | | KW 3 | KW 3 |
| l × w × d (mm) | - | - | 195 × 115 × 88 | 195 × 115 × 88 |
| Positioning lids | DE 08 | DE 52 | DE 100 | DE 100 |
| Туре | RK 510 / H | RK 512 H | RK 514 / H | RK 514 BH |
| ~ ~ ~ | DT 510 / H / H-RC | DT 512 H | DT 514 / H | DT 514 BH / BH-RC |
| Accessories | | DK 512 P | | DK 514 BP |
| Lids, s/s | • | D 510 | D 514 | D 514 |
| Insert baskets, s/s | K 10 | K 10 B | K 14 | K 14 B |
| $l \times w \times h (mm)$ | | 250 × 195 × 50 | 275 × 245 × 50 | 275 × 245 × 50 |
| Utensil holders | GH 10 | | | |
| l × w × d (mm) | 260 × 200 | - | - | - |
| Insert tubs | KW 10-0 | | KW 14 | KW 14 B |
| l × w × d (mm) | 242 × 182 × 136 | - | 280 × 215 × 145 | 275 × 210 × 195 |
| Positioning lids | DE 510 | DE 510 | DE 514 | DE 514 |
| r usitioning itus | | | | |
| Beaker holder | | | | |

8

SONOREX Accessories

Special accessories



K 10 with 2 EK 100



GV 10





TH 14 B-S 22

Spring clamps for laboratory flasks

Neither floating nor canting of flasks. Fast and easy fixing to the bottom of insert baskets or utensil holders, with mesh sizes up to 12.5 x 12.5 mm.

- **EK 10** for 10-ml-laboratory flask to maximum dia. 31 mm, minimum dia. 23 mm
- EK 25 for 25-ml-laboratory flask to maximum dia. 42 mm, minimum dia. 30 mm
- EK 50 for 50-ml-laboratory flask to maximum dia. 52 mm, minimum dia. 35 mm

EK 100 for 100-ml-laboratory flask to maximum dia. 65 mm, minimum dia. 40 mm

EK 250 for 250-ml-laboratory flask to maximum dia. 85 mm, minimum dia. 55 mm

Suitable for baskets K 3 C/CL, K 5 C, K 6, K 10/B, K 14/B, K 28/C, utensil holders GE 10 amd GH 28, flask holder 510 F and shaking device SA 1028

Handle adjustment for insert baskets and utensil holders – registered pattern DE 200 071 14 Stepless adjustment of immersion depth, no floating, tipping over or flooding of labortatory flasks. Quick and easy to attach.

GV 3 - 2 pieces suitable for baskets K 1 C, K 3 C/CL K 5 C, K 6 BL **GV 10** - 2 pieces suitable for baskets K 10/B, K 14/B, K 28/C and utensil holders GH 10 and GH 28

Test tube holder

RG 2, stainless steel

For sonication of 6 test tubes up to a diameter of 25 mm and 8 test tubes up to a diameter of 16 mm. Also applicable as a test tube rack. Contents of the test tubes remain visible. Suitable for ultrasonic units DT 52/H, DT 100/H, DT 102 H/H-RC, RK 52/H, RK 100/H, RK 102 H, RK 103 H, DK 102 P

Tabletting punch holder

For tabletting punches with different diameters:

TH 14 B für RK/DT 514 BH holes with dia. 22 mm for 30 punches EU B holes with dia. 28 mm for 30 punches EU D TH 14 B-S 22 for RK/DT 514 BH holes with dia. 22 mm for 60 punches EU B TH 14 B-S 28 for RK/DT 514 BH holes with dia. 28 mm for 52 punches EU D

TH 28-S 22 for RK/DT 1028 H holes with dia. 22 mm for 44 punches EU B TH 28-S 28 for RK/DT 1028 H holes with dia. 28 mm for 31 punches EU D

TH 28 C-S 22 for RK/DT 1028 CH holes with dia. 22 mm for 44 punches EU B TH 28 C-S 28 for RK/DT 1028 CH holes with dia. 28 mm for 31 punches EU D

| Type Accessories | RK 106 DT 106 | RK 156 DT 156 | RK 156 BH DK 156 BP DT 156 BH | RK 255 / H DT 255 / H / H-RC DK 255 P | |
|---|---|---------------------------------------|-------------------------------------|---|-------------------------------------|
| Lids, s/s | D 6 | D 156 | D 156 | D 255 | |
| Insert baskets, s/s I × w × h (mm) | K 6 Ø 215 x 50 | K 6 L 460 × 100 × 50 | K 6 BL 460 × 100 × 50 | K 5 C 260 × 110 × 40 | |
| Insert baskets, plastic I × w × h (mm) | - | - | - | K 5 P 254 × 96 × 130 | |
| Utensil holders I × w × d (mm) | - | - | - | - | |
| Insert tubs I × w × d (mm) | - | - | - | KW 5 254 × 96 × 130 | |
| Positioning lids | DE 6 | DE 156 | DE 156 | DE 255 | |
| Type Accessories | RK 1028 / H DT 1028 / H DK 1028 P | RK 1028 C RK 1028 CH DT 1028 CH | RK 1040 | RK 1050 | RK 1050 CH DT 1050 CH |
| Lids, s/s | D 1028 | D 1028 C | D 40 | D 1050 C | D 1050 C |
| Insert baskets, s/s I × w × h (mm) | K 28 455 × 245 × 50 | K 28 C 455 × 245 × 50 | K 40 Ø 480 × 50 | K 50 545 × 450 × 50 | K 50 C 545 × 450 × 50 |
| Utensil holders I × w × d (mm) | GH 28 455 × 250 | - | - | - | - |
| Insert tubs I × w × d (mm) | KW 28-0 437 × 230 × 155 | KW 28-0 437 × 230 × 155 | - | KW 50-0 517 × 445 × 184 | KW 50 B-0 520 × 445 × 284 |
| Positioning lids Beaker holder | ES 4 | ES 4 | - | ES 4 | ES 4 |

Specific applications





DT 106 with SH 7

RK 1028 C with SH 28 C



PR 140 C with K 140 B



dirty

cleaned by ultrasound



SONOREX SUPER RK 1028 CH with basket K 28 CA for 6 breathing masks

Careful cleaning of analysis sieves

Analysis sieves are test equipment and require careful cleaning. Clean sieves are necessary for safe results.

Sieve holder SH 7

Code No. 314 stainless steel, for single cleaning of analysis sieves up to dia. 200 mm, max. height 50 mm, suitable for ultrasonic baths RK 106, DT 106

Sieve holder SH 28 C Code No. 307

stainless steel, allows simultaneous cleaning of up to 5 analysis sieves dia. 200 mm, suitable for ultrasonic bath SONOREX SUPER RK 1028 C

Ultrasonic bath for single-cleaning of analysis sieves up to dia. 400 mm: SONOREX SUPER RK 1040

Recommended cleaning concentrate: TICKOPUR R 33

Pipette cleaning

Short cleaning time. No time-consuming washing. Rinsing process in the same vessel using the siphon principle - no shifting around. Accelerated circulation of pipettes. No glass breakage when used according to the operating instructions. Also suitable for burettes, other glassware and plastic pipettes.

Max. length of objects to be cleaned: 765 mm.

Technical data:

Operating capacity 13.9 I, operating depth 765 mm, height of the device 1,130 mm, please note that 800 mm free space above the cylindrical vessel is necessary for loading, required floor space 335 × 255 mm, ultrasonic peak output 860 W, HF output 215 W 35 kHz, SweepTec®, radiating surface diameter 150 mm, timer 1 to 15 min or continuous, mains connection 230 V~, 50/60 Hz, on request 115 V~

Quantity of pipettes to be cleaned - suitable for K 140 B:

- diameter 9.0 mm ca. 90 pieces diameter 10.7 mm ca. 55 pieces
- diameter 14.0 mm ca. 35 pieces - diameter 20.0 mm - ca. 15 pieces
- diameter 2.0 mm ca. 10 pieces

SONOREX PR 140 C

Ready-to-use set consisting of:

- pipette cleaner PR 140 C
- pipette basket K 140 B
- lid D 140
- cleaning concentrate: TICKOPUR R 33 5 litres

Code No. 3257

Three-way valve to change from tap water to DI-water (for final rinsing) AR 140 C, metal Code No. 017 AR 140 CP-1, plastic Code No. 3039

Pipette basket K 140 B, plastic Lid D 140, made of stainless steel Code No. 703 Code No. 676

Cleaning and disinfecting of breathing masks in a single operation

thorough - reliable removal of dirt from internals or even from angles and corners gentle - no scratching by manual treatment

economical - cleaning and disinfecting of up to 15 breathing masks in one process

Detailed documentation on request.

Ultrasonic bath SONOREX SUPER RK 514 BH with insert basket K 14 AZ for 2 breathing masks or 1 full mask

Ultrasonic bath SONOREX SUPER RK 1028 CH with insert basket K 28 CA for 6 breathing masks with insert basket K 28 CV for 3 full masks

Ultrasonic bath SONOREX SUPER RK 1050 CH

with insert basket K 50 CA for 9 breathing masks with insert basket K 50 CV for 6 full masks

Ultrasonic bath SONOREX TECHNIK RM 180 UH with insert basket MK 180 A for 15 breathing masks

EXAM-expertise concerning material compatibility: Cleaning and disinfecting concentrate STAMMOPUR 24 Universal cleaning concentrate TICKOPUR R 33

DR·H·STAMM Cleaning agents

Why do you need special agents for ultrasonic cleaning? Ultrasound and water without any additives do not clean!

Besides ultrasonic power, temperature and relevant processing time, specially balanced cleaning agents are also necessary to achieve optimum cleaning results. With TICKOPUR cleaning concentrates, BANDELIN offers a wide range of adequate cleaning agents.

All of the TICKOPUR cleaning agents were specially developed for ultrasonic applications. With their cavitation-aiding properties, the cleaning concentrates support the cleaning process and are gentle to the material at the same time. Depending on the cleaning tasks, either alkaline, neutral or acidic cleaning agents are recommended. They are biologically degradable and easy to dispose of. Rinsing after cleaning is necessary to remove remaining residues of cleaning agents and diluted soil particles from the parts to be cleaned.

Optimum cleaning results with ultrasound require appropriate cleaning agents.

It is not allowed to use combustible liquids directly in the ultrasonic bath. Household cleaners, acids and most of the customary acid cleaners are improper cleaning agents because they could destroy the tank by pitting corrosion resulting finally in breakdown of the ultrasonic bath.

| Contamination | Objects to be cleaned | Cleaning agents | Litres |
|--|--|---|---------------------|
| General contamination, oily and greasy residues, soot, ink, drilling, grinding, polishing and lapping residues etc. | Glass, ceramics, plastics, rubber, steel, stainless steel, non-ferrous-, precious- and light metals, sieves, pipettes, respirators, PC-boards, glasses. Caution with tin and zinc. | TICKOPUR R 33 – EXAM-expertise universal cleaner with anticorrosive, for laboratory, service and industry, gentle clea- ning, mildly alkaline, pH 9.9 (1 %), dosage 1 to 5 %, 1 to 10 min | 2 5 25 200 |
| Light drilling, grinding, polishing and lapping residues, dust, soot, oily and greasy resi- dues etc. | Glass, ceramics, plastics, rubber, steel, stainless steel, non-ferrous-, precious- and light metals. | TICKOPUR R 30 neutral cleaner - gentle cleaning, anticorrosive, neutral, pH 7 dosage 1 to 5 %, 1 to 10 min | 2 5 25 200 |
| Heavy mineral residues like limescale, silicate, phosphate, rust, cement, temper colours, metal oxides, grease and oil films etc. | Glass, ceramics, plastics, rubber, steel, stainless steel, precious me- tals. Not for light and non-ferrous metals, tin and zinc! | TICKOPUR R 27 special cleaner - based on phosphoric acid, anticorrosive, acid, pH 1.9 (1 %), dosage 5 %, 1 to 10 min | 2 5 25 200 |
| Resinous residues, soot, grease, oils, waxes, pigments, coloured fog, silicon oils, flux media, oxides at copper, brass, bronze and precious metals. | Glass, ceramics, plastics, rubber, steel, stainless steel, non-ferrous- and precious metals, analysis sieves. Caution with light metals. | TICKOPUR RW 77 special cleaner with ammonia, without phosphate, gentle to material, mildly alkaline, pH 9.9 (1 %), dosage 5 %, 1 to 10 min | 2 5 25 200 |
| Coke residues, resinous resi- dues, soot, pigments, grease, oils, waxes, silicon oils, coloured fog, drilling, grinding, polishing and lapping residues etc. | Glass, ceramics, plastics, rubber, steel, stainless steel. Not for light metals, tin and zinc! | TICKOPUR R 60 intensive cleaner, without phosphate, strongly alkaline, pH 12.8 (1 %) dosage 2 to 20 %, 1 to 10 min | 2 5 25 200 |
| Steel, stainless steel, non- ferrous, precious and light metals, glass, ceramics, plastics, rubber. | Mineral residues, drifting rust, grease, oils, waxes, pigments, drilling, grinding, polishing and lapping residues. | TICKOPUR TR 3 special cleaner based on citric acid, gentle cleaning, without phosphate, anticorrosive, weakly acid, pH 3.0 (1 %), dosage 5 %, 1 to 10 min | 2 5 25 200 |
| Steel, stainless steel, glass, ceramics, plastics, rubber Not for tin, zinc and light metals! Non-ferrous metals can be affected. | Coke residues, resinous residues,soot, grease, oils, waxes, pigments, coloured fog, drilling, grinding, polishing and lapping residues. | TICKOPUR TR 13 intensive cleaner, demulsifying, for stubborn contamination, without phosphate and silicate, alkaline, pH 11.9 (1 %) dosage 0.1 to 10 %, 1 to 10 min | 2 5 25 200 |
| General contamination, biofilms, soot, pigments, oil- and fat- containing residues etc. | Instruments, pipettes, respirators, protective goggles, laboratory equipment, etc. | STAMMOPUR 24 VAH certified, EXAM-expertise intensive instrument cleaning and disinfection Residue-free rinsing, neutral scent. Very gentle to material. Free from aldehydes, chlorine and phenols. Active against bacteria (incl. TbB.), fungi, virucidal against Vaccinia, BVDV, H5N1, HBV, HCV, HIV, mildly alkaline, pH 9.4 (1 %), Application in the ultrasonic bath 1 % – 15 min, 2 % – 5 min | 2 5 25 |

EC-Safety Data Sheets are available as PDF-data via internet at: www.bandelin.com All TICKOPUR agents are also suitable for immersing and wiping.

Special devices

SONOREX DIGITEC DT... F flat ultrasonic baths with fast degassing function for sample preparation

Uniform sonication of samples irrespective of size and arrangement of the flasks. Homogenizing or fast degassing of samples at the push of the button – sample preparation in laboratory flasks.

| Internal tank dimensions (I x w x d) mm | Capacity litres | Туре | Code No. | External dimensions (I x w x h) mm | Drain ball valve | Ultrasonic peak output * W | HF output W _{eff} | Current consump- tion A | Weight net kg |
|--|--------------------|-----------|-------------|---|------------------------|-------------------------------------|----------------------------------|----------------------------------|---------------------|
| 300 × 240 × 65 | 4.3 | DT 510 F | 3242 | 325 × 265 × 195 | G ½ | 560 | 140 | 0.7 | 5.2 |
| 500 × 300 × 65 | 9.5 | DT 1028 F | 3243 | 535 × 325 × 205 | G 1⁄2 | 1280 | 320 | 1.4 | 9.7 |

*4 times higher than HF output caused by modulation of ultrasound – SweepTec®

Basic set:

- Ultrasonic bath SONOREX DIGITEC DT 510 F, flask holder GL 510 F, 250 ml TICKOPUR TR 3
- Ultrasonic bath SONOREX DIGITEC DT 1028 F, 2 flask holders GL 510 F, 250 ml TICKOPUR TR 3

TICKOPUR TR 3, concentrate for producing the contact liquid. Spring clamps EK are necessary to fix the laboratory flasks fast and easy to the flask holder GL. Floating or canting of flasks is prevented.

| Flask size Type | 10 ml | 25 ml EK 25 | 50 ml | 100 ml K 100 | 250 ml EK 250 |
|---------------------------|-------|----------------|-------|--------------|------------------|
| Code No. | 051 | 053 | 055 | 057 | 3259 |
| for GL 510 F are suitable | 18 × | 18 × | 9 × | 6 × | 5 × |

See also page 9 info to flasks size.

SONOSHAKE[®] – Ultrasonic bath SONOREX DIGITEC DT 1028 F combined with

shaking device SA 1028 - registered pattern DE 20 2009 017 749.1

SONOSHAKE offers a wide range of possible applications for sample preparation in many areas of analysis, for example, in environmental and foodstuffs analytics as well as in the area of medical diagnostics.

The bath has a basic area of 500 mm x 300 mm and a tank depth of only 65 mm, making it ideal for sonication of samples in laboratory flasks.

The samples can be sonicated either for a selected period or in continuous mode. Quick degassing using the DEGAS function is also possible. With four different shaking frequencies, the shaking device enables gentle to

vigorous reciprocating motion up to a maximum of 20 mm.

Both procedures can be carried out simultaneously or separately. This means that, for example, a sample can be pre-homogenized at a specified shaking frequency, and then final homogenization can be achieved in a very short time using ultrasound.

Shaking device SA 1028

- analogue setting of time (1 15 min or continuous) and shaking frequency
- reciprocating motion: settings in 4 steps possible of up to 200 rpm
- constant amplitude of 20 mm independently of loading
- rack easy to remove
- easy mounting of the laboratory clamps EK 10 –250 (ordering separately)
- shaking platform approx. 410 x 280 mm (l × w)
- mounting of 36 × 10-ml-flasks or 36 × 25-ml-flasks or 18 × 50-ml-flasks or 12 × 100-ml-flasks or 10 × 250-ml-Kolben
- required floor space of SONOSHAKE approx. 850 x 360 mm (I × w)

The shaking device SA 1028 can also be added to existing SONOREX DIGITEC DT 1028 F ultrasonic baths. **Code No. 3249**



SONOSHAKE®

Consisting of:

- Ultrasonic bath DT 1028 F
- shaking device SA 1028

Code No. 3257



12



SONOREX DIGITEC DT 1028 F with 2 flask holders GL 510 F

BactoSonic®

Ultrasonic special device for gentle removing of biofilm

Fast microbiological diagnostic method for implant-associated infections

The successful treatment of implant infections depends on an accurate microbiological diagnosis. Microorganisms form biofilms on implant surfaces, what makes them difficult to detect by conventional methods. BactoSonic® gently removes biofilms from implant surfaces.

Principle of BactoSonic®

The implants are placed in the air-tight implant boxes and sonicated in the specially designed ultrasonic device BactoSonic®. Compared to other ultrasonic baths, BactoSonic® works with a very low ultrasound intensity. The biofilm is removed without killing the bacteria, a quantitative assessment is possible.

The sonicated liquid is cultured and the quantity of bacteria can be determined. Compared to standard methods (e.g. biopsies from periprosthetic tissue) up to 10,000 times more bacteria can be detected. Mixed infections and different bacteria morphotypes can better be identified. The sensitivity especially of patients with previous antibiotic therapy is improved.



BactoSonic 14.2

Ready-to-use set consisting of:

- Ultrasonic special device BS 14
- scientifically tested procedure
- wire frame for foil test FT 14
- TICKOPUR TR 3 (contact liquid, concentrate) 250 ml

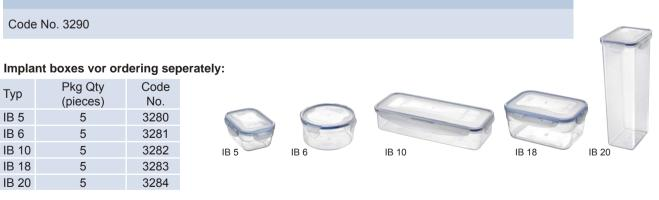
| Im | plant boxes |
|----|-----------------------|
| ΙB | 5, PP, 0.52 I - 2 pcs |
| IΒ | 6, PP, 0.61 - 2 pcs |
| IΒ | 10, PP, 1.0 I - 1 pcs |
| IΒ | 18, PP, 1.8 I - 1 pcs |
| IB | 20, PP, 2.0 I - 1 pcs |

Dimensions mm (I × w × h) 145 × 110 × 67 dia. 142 × 68 278 × 115 × 60 208 × 143 × 94 135 × 102 × 282

Box trays for implant boxes

BT 5, PC, for 2 pcs IB 5 BT 6, PC, for 2 pcs IB 6 BT 10, PC, for 1 pcs IB 10 BT 18, PC, for 1 pcs IB 18 GH 14, stainless steel, for 3 pcs IB 20

PP = Polypropylen (plasma sterilisable), PC = Polycarbonat (plasma sterilisable)



Technical data

Inner tank dimensions, stainless steel: 325 × 300 × 150 mm (I × w × d) Filling volume for operation: Exterior dimensions: Drain: Timer: Power selection switch:

9.5 litres (contact liquid) 355 × 325 × 305 mm (I × w × h) ball valve G 1/2, left side 1 - 15 min and ∞ adjustable 20, 40, 60 80 and 100 %

| HF output: | |
|----------------------|--|
| Frequency: | |
| Current consumption: | |
| Mains connection: | |
| | |

Weight with accessories:

max. 200 W_{eff}** 40 kHz 1.0 A 230 V~. 50/60 Hz 115 V~, 50/60 Hz 14.0 kg

**Exceptionally homogeneous sound field with low intensity for a constant and gentle sonification.

SONOCOOL®

Ultrasonic device with cooling for use in pathology and analysis laboratories



Decalcification of bone tissue in pathology

Decalcifying of bone tissue is an important step of histological preparation of samples (e.g. in oncology). Only decalcified samples can be used artefact-free for followed diagnosis. Compared to standard methods, the processing time is extremely shortened.

- no destroying of the morphologic structure of samples
- quantity of aggressive decalcifying liquids is reduced
- faster results of diagnosis

Use in analysys laboratories

With SONOCOOL[®] the cathalytic effect of ultrasound can also be used when sonicating temperature-sensitive samples. Exotherm reactions are possible because of the integrated cooling system, processes are faster and more effective.

SONOCOOL 255

Ready-to-use set consisting of:

- ultrasonic device SC 255
- sample holder PH 255-11 for 11 inset beakers SD 01.2
- lid made of glass D 255 G
- 20 inset beakers SD 01.2, glass without spout, 20 pieces à 100 ml,
- 250 ml TICKOPUR TR 3 (concentrate for producing the contact liquid)

Code No. 3500

Advantages:

- compact design
- increased life span by welded tank: stainless steel AISI 316Ti, 2 mm thick
- lid made of glass for sample observation and easy cleaning
- level sensor for contact liquid as dry run protection
- lighted LCD display for remaining time – actual temperature – pause/diagnostics – set time/set temperature – ultrasonic power
- serial interface for remote control

Technical data

| Inner tank dimensions: Tank volume: Adjustable bath temperature: Cooling power: Ultrasonic power: Ultrasonic frequency: Countdown operation: External dimensions: Housing: Outlet: Current consumption: Mains connection: | 280 × 150 × 150 mm (l × w × d) 5 litres (contact liquid) 15 – 40 °C (at 20 °C room temperature) 200 W 180 W, adjustable in 4 steps 35 kHz, SweepTec [®] up to 100 h 360 × 605 × 385 mm (l × w × h) aluminium: coated with flush pulls (grips recessed inside the housing) front left, concealed 1.6 A 230 V~, 50/60 Hz |
|--|--|
| I | |
| Weight: | 27.5 kg |
| | |



sample holder PH 255-11 with inset beakers SD 01.2

SONOCOOL®

Accessories

| Sample holder PH 255-11 for 11 inset beakers SD 01.2 Code No. 3512 | |
|---|---|
| Inset beaker SD 01.2 Pkg Qty = 10 pieces, à 100 ml, made of glass, without spout, inner dia. 44 mm, 80 mm high Code No. 3517 | |
| Sample holder PH 255-1 for 1 box IB 18 Code No. 3519 | |
| Box IB 18 Pkg Qty = 5 pieces Code No. 3283 | |
| Sample holder PH 255-2 for 2 inset beakers SD 06 Code No. 3518 | |
| Inset beaker SD 06, made of glass, 600 ml, inner dia. 84 mm, 125 mm high, with lid, inset is made without black ring Code No. 330 | |
| Lid D 255 G made of glass Code No. 3515 | 7 |
| Hose holder SCH 255 for connecting a pump Code No. 3520 | |

Applications

- Decalcification of bone samples from surgical preparations of malignant osteogenous tumors
- Decalcification of dental hard tissue for a histhopathological specimen
- Demineralization of bony tissue samples by very good preservation of tissue structures (spongiosa, cortical bone, marrow cavity tissue, cartilage, connection tissue)

SONOPULS Features

AMPLICHRON[®]-system

guarantees a constant amplitude independently from changing conditions within the sample. It for reproducible results. Settings within a range of 10 to 100 % are possible. Verification of actual value at the display. Permanent control of ultrasound irradiation as well as indication of wear of the probe.

Pulsation

limits temperature increase when processing heat-sensitive samples. The adjustable pulsation allows cooling during rest intervals.

Continuous operation

Constant sound radiation - extremely effective.

Built-in timer

Process duration storable. Indication of elapsed time in continuous operation or of remaining time in countdown mode.

Switching ON / OFF - easy to handle

either at the generator or directly at the ultrasonic converter via button or remote control.

Accessories

A wide range of probes and special accessories for a vast variety of applications.

Foil keypad

easy to clean and user-friendly.

ROHS compliant

Devices are built lead free.

Fail-safe during continuous operation and idling

CE-marked, also as medical device compliant to the directive for in-vitro diagnostics 98/79/EG

| Features | mini20 | HD 2000 series | HD 3000 series |
|---|---|---|---|
| | | | |
| Sample volume | 0,1 – 25 ml | 1 – 1000 ml | 1 – 2500 ml |
| Amplitude control | 10 – 100 % | 10 – 100 % | 10 – 100 % |
| Power control | yes (HF power) | no | yes (HF power) |
| Automatic amplitude limiting | yes | no | yes, after preselection of probe |
| Pulsation | ON cycles 0,1-60 s OFF cycles 0,2-60 s | 10–100 % – storable (duty cycle, base 1 sec) | ON cycles 0,2–600 s OFF cycles 0,3–600 s |
| Time modes | 50 min: 59 s | 99 min: 59 s continuous or timed | 9 h: 59 min: 59 s continuous or timed |
| Safety shut down | 50 min: 59 s | no | 9 h: 59 min: 59 s |
| Display | grafic / alphanumeric liquid crystal display of amplitude, pulsation mode, time, energy | numerical seven-segment display of amplitude, pulsation mode and time | grafic / alphanumeric liquid crystal display of amplitude, pulsation mode, time, energy and optionally temperature |
| Menu guided | comfortable setting of all values through "push & turn" | no | comfortable setting of all values through "push & turn" |
| Energy monitoring | in kJ | no | in kJ |
| Temperature monitoring and measurement | no | no | optional, 0–120 °C, temperature probe necessary, optional signal tone or switch - off |
| User programs | 9 | 1 | 9, with software WINPULS®: 99 |
| Remote control with PC | RS 232 (infrared) | no | RS 232 (infrared) |
| PC-Software, optionally available | no | no | WINPULS® |
| Error diagnosis | yes | no | yes |
| Processing frequency | 30 kHz | 20 kHz | 20 kHz |
| Automatic storage of the last adjusted values | yes | no | yes |
| Operating test | yes | no | yes |
| Remote control | no | foot switch | foot switch |

How to select the proper unit

Power output in watt is not the sole criterion for selecting an ultrasonic homogenizer. This value only indicates the power of the HF-generator but not the energy delivered to the sample. The amplitude at the radiating surface of the probe is the determining factor for the evaluation of the irradiation result while taking into consideration the volume of the sample.

SONOPULS Functioning

HF generator:

Transforming of low-frequency voltage of 50 Hz into high-frequency voltage of 20 kHz.

Ultrasonic converter:

Transforming of electrical voltage delivered from the generator into mechanical vibrations of 20 kHz.

Standard and booster horns:

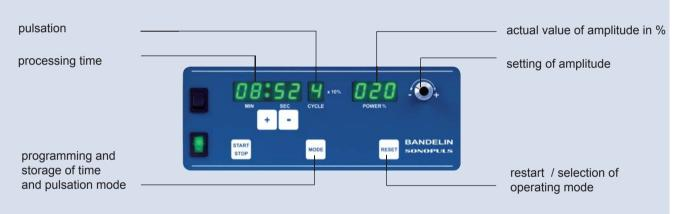
Increasing of amplitude by their specially designed shape. The external thread is made for close connection of vessels.

Probes:

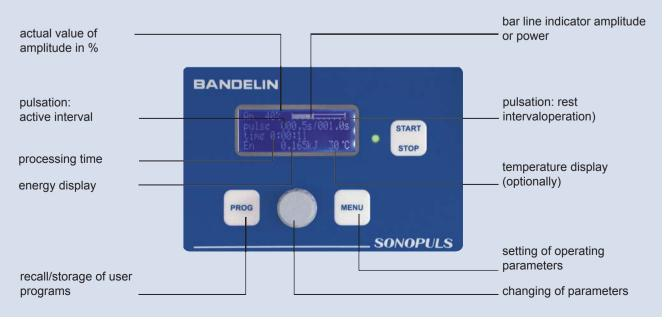
Transmitting of ultrasonic energy into the sample. Microtips, tapered and flat tips, dia. 2, 3, 6, 13, 19 and 25 mm, for use in different volumes. Material: Ti-Al6-V4

Operating panel HD 2070 / HD 2200





Operating panel HD 3100 / HD 3200 / HD 3400



SONOPULS Ultrasonic homogenizers

Fast hand operation SONOPULS mini20 for volumes up to 25 ml

Ready-to-operate for volumes from 0.5 ml to 25 ml, consisting of:

- HF generator mini20
- ultrasonic converter mini20
- microtip MS 2.5, diameter 2.5 mm

HF output max. 20 Weff

Code No. 3665





Pulsation on pressing the bottom at the ultrasonic converter by thumb.

Small unit for lab routine SONOPULS HD 2070 for volumes up to 200 ml

Ready-to-operate basic equipment for volumes from 2 ml to 50 ml consisting of:

- HF generator GM 2070
- ultrasonic converter UW 2070
- standard horn SH 70 G
- microtip MS 73, diameter 3 mm

HF output max. 70 W_{eff} Code No. 2450



| HF generator | | GM mini20 | GM 2070 | GM 2200 |
|-------------------------------------|----|--|---|---------------------|
| dimensions, I × w × h | mm | 250 × 256 × 154 | 257 × 180 × 115 | 257 × 180 × 115 |
| weight | kg | 2.0 | 2.5 | 2.5 |
| mains supply | | 230 V~, 50/60 Hz, optionally 115 V~, 50/60 Hz | 230 V~, 50/60 Hz, opt selector for 115 V~, 5 | |
| converter | | UW mini20 | UW 2070 | UW 2200 |
| dimensions, diameter × I | mm | 50 × 160 | 70 × 120 | 70 × 120 |
| weight | kg | 0.27 | 1.0 | 1.0 |
| available titanium probes, diameter | mm | 1.5, 2.0, 2.5 | 2, 3, 6, 13 | 2, 3, 6, 13, 19, 25 |

Standard unit for lab routine SONOPULS HD 2200 for volumes up to 1000 ml

Ready-to-operate basic equipment for volumes from 20 ml to 900 ml consisting of:

- HF generator GM 2020
- ultrasonic converter UW 2200
- booster horn SH 213 G
- titanium flat tip TT 13, diameter 13 mm

HF output max. 200 Weff

Code No. 2530

SONOPULS Ultrasonic homogenizers

High-Tech for research SONOPULS HD 3100

for volumes up to 200 ml

Ready-to-operate for volumes from 2 ml to 50 ml, consisting of:

- HF generator GM 3100
- ultrasonic converter UW 3100
- standard horn SH 70 G
- microtip MS 73, diameter 3 mm

HF output max. 100 Weff

Code No. 3680

High-Tech for research SONOPULS HD 3200 for volumes up to 1000 ml

Ready-to-operate for volumes from 20 ml to 900 ml, consisting of:

- HF generator GM 3200
- ultrasonic converter UW 3200
- booster horn SH 213 G
- titanium flat tip TT 13, diameter 13 mm

HF output max. 200 Weff

Code No. 3660

High-Tech for research and pilot plant stations SONOPULS HD 3400

for volumes up to 2500 ml

Ready-to-operate for volumes from 100 ml to 2500 ml, consisting of:

- HF generator GM 3400
- ultrasonic converter UW 3400
- booster horn SH 3425
- extended probe VS 200 T, diameter 25 mm

HF output max. 400 Weff

Code No. 3690







| HF generator | | GM 3100 | GM 3200 | GM 3400 |
|--------------------------|----|----------------------|------------------|-----------------|
| dimensions, I × w × h | mm | 250 × 256 × 154 | 250 × 256 × 170 | 324 × 230 × 131 |
| weight | kg | 2.0 | 2.7 | 3.1 |
| mains supply | | 230 V~, 50/60 Hz, op | 230 V~, 50/60 Hz | |
| converter | | UW 3100 | UW 3200 | UW 3400 |
| dimensions, diameter × I | mm | 70 × 120 | 70 × 120 | 90 × 180 |
| weight | kg | 1.0 | 1.0 | 2.2 |
| | | | | |

SONOPULS Applications

Ultrasonic homogenizers are used in laboratories, hospitals and in industry for scientific experiments and analysis as well as in pilot or small lot production. Here are some examples showing the vast variety of applications for ultrasonic homogenizers:

Typical areas of application

- Disruption of cells, bacteria, virus, tissue, also mixed tissue
 e. g. for extraction of cell contents
- Emulsifying of hardly mixable liquids, e.g. oil and water, particle size in µm range
- Deagglomeration of nanoparticles in material research (nanostructurized material) in medicine, biotechnology, automobile industry
- Acceleration of chemical reactions
- Production of dispersions

Analysis

- Preparing samples for grain size determination or environmental analysis:
 HD 3200 or HD 2200 with tapered tip KE 76 or with extended probe VS 70 T.
- Homogenizing of cheese samples for determination of nitrates: HD 3200 or HD 2200 with MS 73

Biochemistry - Biology - Medicine

- Sonication of small high-quality samples for analysis like EIA or RIA: HD 3100 and HD 2070 with microtip MS 72 or MS 73.
- Due to high amplitudes, disruption of high-resistant bacteria, cells or tissues is possible. Indirect processing of sample in cup booster BR 30 or in cup horns BB 2 G or BB 6 is recommended to avoid crosscontamination.
- Detection of prions by cyclic amplification of protein misfolding: HD 2070 with MS 73
- Simultaneous sonication of 12 samples in microplates: HD 3100 with MR 12-2

Chemistry and Sonochemistry

Acceleration of chemical reactions or destroying of highly-molecular compounds:
 HD 3200 or HD 2200 with tapered tip KE 76 and sleeve adapters
 NA 29 G or NA 45 G for tight fitting to a sonochemical reaction vessel.

Pharmacy - Cosmetic

 Production of larger volumes of long lasting emulsions, e. g. lotions and production of antigens, vaccines or liposomes:
 HD 3200 or HD 2200 with flow-through cell DG 4 G







SONOPULS Applications

Waste water samples

Aim: Homogenizing for determination of harmful substances, e.g. mineral oil, grease AOX in industrial and butcher's waste water Quantity: 250 ml Approx.time: 5 - 10 min Unit: HD 2200/3200 with TT 13,

or taller vessels with VS 70 T

Aluminium oxide suspensions Aim: Dispersing

Quantity: 100 ml Approx.time: ca. 4 min Unit: HD 3200 with KE 76

Soil samples

Aim: Extraction for determination of pH value, Mg, K, P, N – contents for recommendation of fertilizer / determination of radio nucleides to control radioactivity in the environment (milk research) Quantity: 50 - 100 ml / 100 - 150 ml Approx.time: a few seconds Unit: HD 2200/3200 with KE 76 / VS 70 T

Bladder tissue

Aim: Disruption Quantity: 1,5 ml Approx.time: ca. 1,5 min Unit: HD 2200 with MS 72, cooling necessary

Candida albicans

Aim: Disruption Quantity: 10 ml Approx.time: ca. 10 min Unit: HD 2070/3100 with MS 73

ChIP (Chromatin immunoprecipitation) Aim: DNA fragmentation Quantity: 1 ml Approx.time: ca. 2 min

Unit: HD 3200 with MS 72 Large intestine tissue

Aim: Disruption Quantity: 1,5 ml Approx.time: ca. 3 min Unit: HD 2200 with MS 72, cooling necessary

Dispersing of solid particles Aim: granulometric measurement Quantity: 50 - 100 ml Approx.time: ca. 2 - 5 min Unit: HD 2200/3200 with KE 76

Small intestine tissue

Aim: Disruption Quantity: 1,5 ml Approx.time: ca. 2,5 min Unit: HD 2200 with MS 72, cooling necessary

Escherichia coli Aim: Disruption for proteine lay off Quantity: 10 ml Approx.time: ca. 5 - 10 min Unit: HD 2070/3100 with MS 73 or HD 2200 with MS 73

Eucaryotic cells Aim: Disruption for proteine lay off Quantity: 1,5 ml Approx.time: ca. 1 min Unit: HD 2200/3200 with BR 30 u. EH 3, cooling necessary

Meat and sausage samples Aim: Homogenizing for determination of nitrates Quantity: 100 ml Approx.time: ca. 3 min Unit: HD 2200/3200 with KE 76

Heart muscle tissue Aim: Homogenizing Quantity: 1,5 ml Approx.time: ca. 4 min Unit: HD 2200/3200 with MS 72, cooling necessary Brain tissue Aim: Disruption Quantity: 1,5 ml Approx.time: ca. 1 min Unit: HD 2200 with MS 72, cooling necessary

Yeast cells Aim: Disruption Quantity: 10 ml Approx.time: ca. 2 min Unit: HD 3200 with MS 73

Insect cells Aim: Disruption for proteine lay off Quantity: 20 - 50 ml Approx.time: ca. 25 sec, pulsed Unit: HD 2070/3100 with MS 73 and RZ 2

Liver tissue Aim: Homogenizing for moleculargenetic tests Quantity: 1,5 ml Approx.time: ca. 1½ min Unit: HD 2200/3200 with MS 72, cooling necessary

Liposomes Aim: Producing of small unilamellar phospholipid vesicles Quantity: 20 ml Approx.time: ca. 10 - 15 min Unit: HD 2070/3100 with TT 13, cooling necessary

Lymphocytes Aim: Disruption Quantity: 50 µl - 2 ml Approx.time: ca. 1 - 5 min Unit: HD 2070/3100 with BR 30 and EH 3

Nano emulsions

Aim: Drop sizes within nm range Quantity: 2 ml Approx.time: ca. 5 min Unit: HD 3100 with MS 72, cooling necessary

Nano particles

Aim: Dispersing Quantity: 100 ml Approx.time: ca. 2 min Unit: HD 3200 with KE 76

Retina Aim: Tissue disruption Quantity: 60 ml Approx.time: 15 short stokes Unit: mini20 with MS 2.5

Kidney tissue

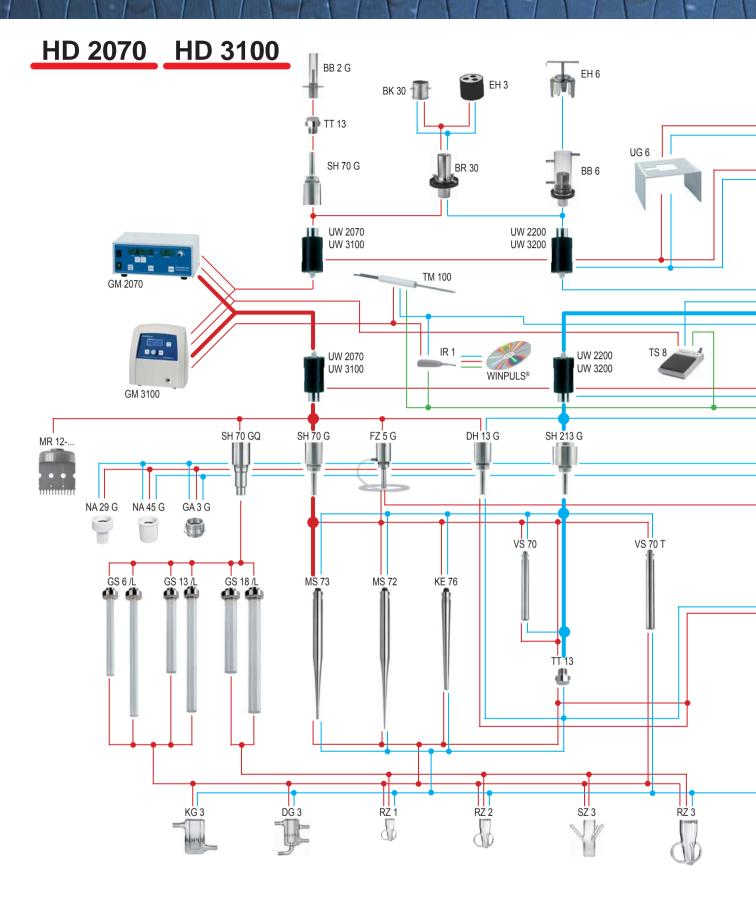
Aim: Homogenizing Quantity: 1,5 ml Approx.time: ca. 40 sec Unit: HD 2200/3200 with MS 72, cooling necessary

O/W emulsions Aim: Finest emulsions Quantity: 10 ml Approx.time: ca. 1 min Unit: HD 3200 with KE 76, Vessel: rosett cell

Homogenizing of aqueous ink Aim: Dispersing of ink pigments in oil Quantity: 200 ml Approx.time: ca. 5 min Unit: HD 2200 with VS 70 T

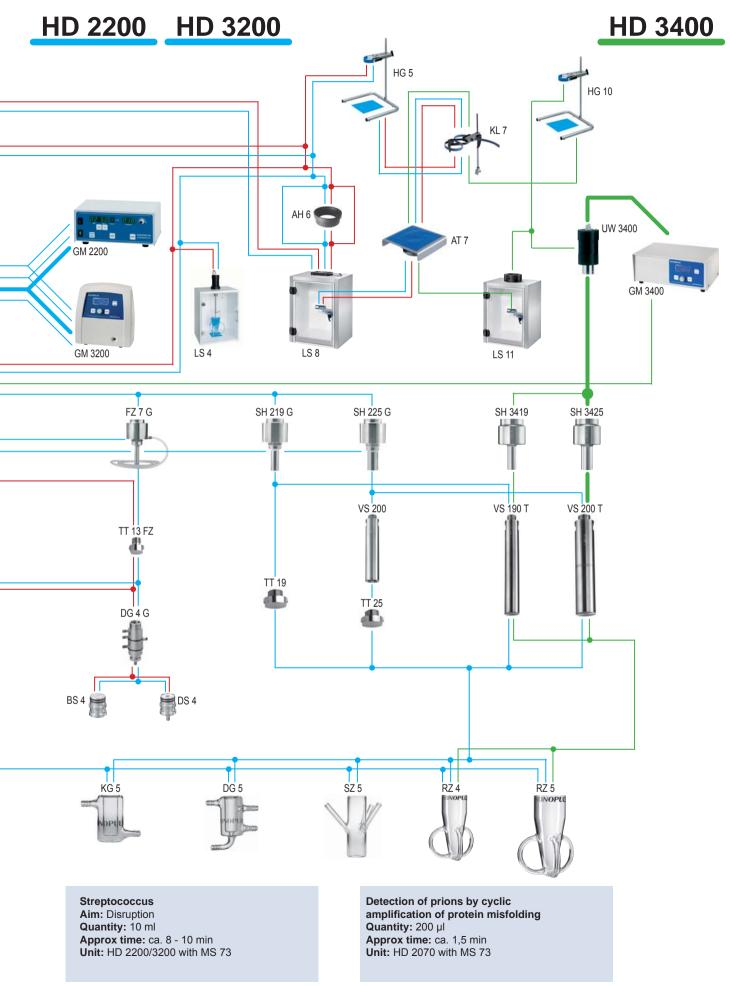
Carbon black dispersions Aim: Homogenizing Quantity: 50 ml Approx.time: ca. 5 min Unit: HD 2200 with DH 13 G, vessel: KG 3

Accessories and applications



Saccharomyces cerevisiae Aim: Disruption Quantity: 20 ml Approx time: 15 min Unit: HD 2200/3200 with KE 76, addition of glass beads to accelerate process, cooling necessary Staphylococcus aureus Aim: Disruption Quantity: 10 ml Approx time: ca. 10 min Unit: HD 2070/3100 with MS 73

Accessories and applications



SONOPULS Probes

Probes

made of titanium alloy (Ti-Al6-V4) transmit mechanical longitudinal waves into the sample. They are thermoresistant, can be treated in autoclaves and are resistant to corrosive media. Sample volume, diameter of the processing vessel and the required amplitude determine the selection of the unit and the type of probe. The higher the amplitude, the more intense the sonication.

Silica glass probes

for connection to HD 2070/3100 with special horn SH 70 GQ. For application in food analysis, pharmacy or environmental analysis. No intrusion of metal particles and boron compounds ideal for trace analysis. High chemical and temperature shock

resistance, no electric conductivity.





MS72 MS73 KE76 VS70T VS190T VS200T TT13 TT19 TT25

Probe length may vary slightly due to the variations in the titanium material.

SH 70 GQ GS 13 GS 6

| Description | | Microtips | | | | Tapered tip Extended prob | | | bes | |
|---|--|--------------|--------------|--------------|----------------------------------|----------------------------------|----------------------------------|--------------------------------|--------------------------|-----------------------------|
| Туре | | MS 1.5 | MS 2.0 | MS 2.5 | MS 72 | MS 73 | KE 76 | VS 70 T | VS 190 T | VS 200 T |
| Code No. | | 3639 | 3654 | 3652 | 492 | 529 | 530 | 494 | 3638 | 478 |
| Diameter | mm | 1.5 | 2.0 | 2.5 | 2 | 3 | 6 | 13 | 19 | 25 |
| Length approx. | mm | 57 | 59 | 53 | 191 | 175 | 135 | 130 | 130 | 130 |
| Standard horn for HD 2070/3100 Booster horn for HD 2200/3200 Booster horn for HD 3400 | | - - | - | - | SH 70 G SH 213 G - | SH 70 G SH 213 G - | SH 70 G SH 213 G - | SH 70 G SH 213 G - | - SH 219 G SH 3419 | - SH 225 G SH 3425 |
| Amplitude for HD 2070/3100 Amplitude for HD 2200/3200 Amplitude for HD 3400 Amplitude for mini20 | µm _{ss} (peak to peak) | - - 50 | - - 70 | - - 70 | 253 / 285 282 / 286 - - | 212 / 245 302 / 308 - - | 165 / 191 249 / 255 - - | 80 / 97 153 / 170 - - | - - 116 - | - / - 46 / 51 82 - |
| Volume HD 2070/3100 | ml | - | - | - | 1 – 25 | 2 – 50 | 5 - 100 | 10 - 200 | - | - |
| Volume HD 2200/3200 | ml | - | - | - | 2 – 30 | 5 - 90 | 10 – 350 | 20 - 900 | 25 – 900 | 30 - 1000 |
| Volume HD 3400 | ml | - | - | - | - | - | - | - | 500 - 1500 | 500 - 250 |
| Volume mini20 | ml | 0.1-10 | 0.25-20 | 0.5-25 | - | - | - | - | - | - |
| Vessel diameter (minimum) | mm | 4 | 6 | 6 | 4 | 6 | 8 | 17 | 23 | 29 |

| Description | | Titanteller Quarzglas-Sonotroden | | | | | | | | |
|---|-------------------------------------|----------------------------------|----------------------------|----------------------------|------|---------------------------|------------------------------------|---------|------------------------------------|---------|
| Туре | | TT 13 | TT 19 | TT 25 | GS 6 | GS 6 L | GS 13 | GS 13 L | GS 18 | GS 18 L |
| Code No. | | 497 | 491 | 532 | 024 | 048 | 028 | 050 | 040 | 054 |
| Diameter | mm | 13 | 19 | 25 | | 6 | | 13 | 1 | 8 |
| Length approx | mm | 5 | 5 | 6 | 145 | 290 | 145 | 290 | 145 | 290 |
| Standard horn for HD 2070/3100 Booster horn for HD 2200/3200 Booster horn for HD 3400 | | SH 70 G SH 213 G - | - SH 219 G - | - SH 225 G - | SH | 70 GQ - - | SH 70 GQ - - | | SH 70 GQ SH 70 GQ | |
| Amplitude for HD 2070/3100 Amplitude for HD 2200/3200 Amplitude for HD 3400 Amplitude for mini20 | µm _{SS} (Spitze-Spitze) | 78 / 93 149 / 165 - - | - / - 73 / 81 - - | - / - 48 / 53 - - | - | / 13 / - / - / - | 13 / 13 - / - - / - - / - | | 13 / 13 - / - - / - - / - | |
| Volume HD 2070/3100 | ml | 10-200 | - | - | 2- | -100 | 25- | -200 | 25- | -500 |
| Volume HD 2200/3200 | ml | 20-900 | 25-900 | 30-1000 | | | - | | | |
| Volume HD 3400 | ml | - | - | - | | | - | | | |
| Volume mini20 | ml | - | - | - | - | | | | | |
| Vessel diameter (minimum) | mm | 17 | 23 | 29 | | 10 | | 17 | 2 | 2 |

Probe extensions

for enlarging the operating depth when using flat tips.

VS 70 between SH 70 G / 213 G and TT 13 **VS 200** between SH 225 G and TT 25



| | probe extensions | | | | | | |
|----------|----------------------------|-------------|--|--|--|--|--|
| Туре | VS 70 | VS 200 | | | | | |
| for HD | 2070 / 2200 3100 / 3200 | 2200 / 3200 | | | | | |
| Code No. | 500 | 415 | | | | | |

Probes • Standard and booster horns • Adapters



FZ 5 G

FZ7G

| | standard horn | | bo | oster horns | diamond standard horn | flow-through standard horn | flow-through booster horn | | |
|----------|------------------|-------------------|------|-------------|--------------------------|----------------------------|------------------------------|-------------|-------------|
| Туре | SH 70 G | SH 213 G SH 219 G | | SH 225 G | SH 3419 | SH 3425 | DH 13 G | FZ 5 G | FZ 7 G |
| for HD | 2070 / 3100 | 2200 / 3200 | | | 34 | 00 | 2070 / 2200 3100 / 3200 | 2070 / 3100 | 2200 / 3200 |
| Code No. | 486 | 527 | 3647 | 3634 | 3679 | 3692 | 403 | 490 | 452 |

Adapters

booster horns

ing is possible.

Sleeve adapters made of PTFE for tight mounting on standard ground glass vessels. NA 29 G for NS 29/32 for SH 70/213 G NA 45 G for NS 45/40 for SH 70/213/219/225G

| | sleeve adapters | | | | | |
|----------|---------------------------|---------|--|--|--|--|
| Туре | NA 29 G | NA 45 G | | | | |
| for HD | 2070 / 2200 / 3100 / 3200 | | | | | |
| Code No. | 540 | 487 | | | | |



MULTISON® ultrasonic probe patent applied D 10 2004 024 214

for connection to HD 2070/3100. Composed of Multison horn MRH 12 and 12 Multison tips MRS 2, MRS 3 or MRS 2-2C . For irradiation of samples in microplates and deep well plates. Simultaneous sonication of 12 samples. Multison tips individually replaceable.

| | Mult of multisor | m | ultison tip | os | | | |
|--------------|---------------------|----------|-------------|-------|-------|--------|--|
| Туре | MR 12-2 | MR 12-2C | MR 12-3 | MRS 2 | MRS 3 | MRS-2C | |
| Diameter, mm | 2 | 2 | 3 | 2 | 3 | 2 | |
| Length, mm | | | | 16 | | | |
| Code No. | 3626 | 3643 | 3633 | 3628 | 3629 | 3642 | |



SONOPULS Accessories

Processing vessel, made of stainless steel

DG 4 G for high-volume flow-through processing like emulsifying, dispersing or homogenizing, up to 30 l/h, processing volume approx. 20 ml overpressure < 2 bar flow-through volume 50 l/h The sample can be repeatedly sonicated in circulation. For connection to SH 70 G or SH 213 G with TT 13, DH 13 G.

KG 4 G, closed vessel with cooling jacket. Processing volume about 65 ml.

Processing vessels made of glass

Rosett cell RZ

optimal homogenous and intense circulation of liquids caused y the shape of the vessel and its 3 sidearms

Cooling vessel KG

for sonication of temperature-sensitve samples. The cooling jacket allows circulation of cooling liquid during sonication.

Flow-through vessel DG

with cooling jacket for irradation of larger volumes. The cooling jacket allows circulation of cooling liquid during sonication.


Suslick cell SZ with 3 sidearms for introduction of gas or measuring probes.

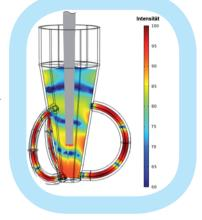




| | flow-through processing vessel | cooling vessel |
|----------|--------------------------------|-------------------|
| Туре | DG 4 G | KG 4 G |
| for HD | 2070 / 2200 3100 / 3200 | 2070 / 2200 |
| Code No. | 3608 | 3608 |

DG 4 G





Intensity distribution (distance between probe tip KE 76 and vessel bottom = 3 cm) Reference: Beuth Hochschule Berlin

| | cooling v | essels | flow-throug | gh vessels | rosett cel | | lls | | suslick cells | | |
|--------------------------|----------------------------|--------------|----------------------------|-------------|------------|------------|----------|--------|---------------|--------------|--------------|
| Туре | KG 3 | KG 5 | DG 3 | DG 5 | RZ 1 | RZ 2 | RZ 3 | RZ 4 | RZ 5 | SZ 3 | SZ 5 |
| for HD | 2070 / 2200 3100 / 3200 | 2200 3200 | 2070 / 2200 3100 / 3200 | 2070 / 2200 | 2070 / 2 | 200 / 3100 |) / 3200 | 2200/3 | 3200 3400 | 2070 3100 | 2200 3200 |
| volume, ml | 15 | 70 | max. 5,6 l/H | max. 30 l/h | 25 | 40 | 110 | 390 | 660 | 20 | 110 |
| interior diameter, mm | 20 | 35 | 20 | 53 | 30 | 42 | 50 | 75 | 90 | 20 | 40 |
| height, mm | 65 | 95 | 65 | 95 | 85 | 100 | 135 | 202 | 243 | 80 | 144 |
| Code No. | 536 | 481 | 538 | 482 | 3606 | 3607 | 522 | 3256 | 483 | 534 | 484 |

DG 3

SZ 3

Processing vessels for indirect processing

Sonication of smallest samples without any probe intrusion into the sample and no cross-contamination

Cup horn BB 6

The cup horn is equipped with inlet and outlet for circulation of cooling liquid. Also useable for direct sonication. **Microtube holder EH 6** for simultaneous treatment of up to 6 samples can be treated. A mixing of samples is excluded due to markings at the holder.

Cup horn BB 2 G plastics.

Cup booster BR 30

High-intensive irradiation, e. g. radioactive seeds or bacteria as well as for flow-through sonication. The cup booster is equipped with inlet, outlet and overflow. Either cooling or flow-through processing are possible. **Microtube holder EH 3** for simultaneous treatment of up to 3 samples. 2 exchangable discs with hole diameters 8,5 or 11,5 mm. **Inset basket BK 30** for intensive cleaning of small parts, e. g. cleaning of radioactively contaminated seeds.

| Туре | BB 6 | BB 2 G | EH 6 | BR 30 | BK 30 | EH 3 |
|----------|-------------|-------------|-------------|----------------------------|-------|-------|
| for HD | 2200 / 3200 | 2070 / 3100 | 2200 / 3200 | 2070 / 2200 3100 / 3200 | BR 30 | BR 30 |
| Code No. | 3605 | 552 | 059 | 082 | 098 | 078 |



SONOPULS Accessories

Stand

Stainless steel stand

with lab clamp and non-slip mat to hold processing vessels securely in place

Clamping device KL 7 (DE 20 2006 005 654.98)

for HG 5 / HG 10 with rod and swivelling clamp for reaction vessels dia. 15 mm to dia. 100 mm

Suporting table AT 7

HG 5

LS 8

184

| suitable for KL 7 or in LS 8 | Туре | HG 5 | HG 10 | KL 7 | AT 7 |
|------------------------------|----------|----------------------------|-------|---------------|--------------|
| with non-slip mat to hold | for HD | 2070 / 2200 3100 / 3200 | 3400 | HG 5 HG 10 | KL 7 LS 8 |
| sample vessels securely | Code No. | 459 | 3646 | 3636 | 3644 |
| in place | | | | | |

Sound proof boxes

reduce the noise level considerably. Precut holes at the backside allow connections for gas supply and flow-through processing. Acrylic door permits process monitoring.

LS 4 Plastic coated walls, 10 dB-AU damping.

LS 8 made of stainless steel, with damping material. 20 dB-AU damping.

The damping material is water resistant - easy cleaning.

With rod, swivelling clamp and clamp for height adjustment of sample vessels. Clamping belt for safe fixing of sample vessels with different sizes. Also applicable for sonication of samples in glass vessels with round bottoms or with inlets from below. Special support UG 6 is available for inverted position of the box during indirect sonication with cup horn BB 6 or cup booster BR 30. Ultrasonic converter is fixed safely through a special clamp.

LS 11 made of stainless steel with damping material, 20 dB-AU damping. The damping material is water resistant, easy cleaning. **Distance tube** for direct processing with long probes.

AH 6 for MS 72/73. KE 76. VS 70 with TT 13. VS 200 mit TT 25 / VS 200 T, VS 70 T, GS ...



BD 8 damping material for sound proof boxes

| Туре | LS 4 | LS 8 | LS 11 | UG 6 | AH 6 | BD 8 |
|---------------|----------------------------|----------------------------|-------|----------------------------|------|---------------|
| for HD | 2070 / 2200 3100 / 3200 | 2070 / 2200 3100 / 3200 | 3400 | 2070 / 2200 3100 / 3200 | LS 8 | LS 8 LS 11 |
| dB-AU damping | 10 | 20 | 20 | - | - | - |
| Code No. | 416 | 3653 | 3663 | 3616 | 3619 | 3661 |



LS 11

LS 8 with UG 6

WINPULS[®] remote control

Foot switch remote control

for measuring the sample temperature

Temperature sensor

from 0 up to 120 °C. Sensor diameter: 4 mm

With 3 m cable.

for easy switching ON/OFF of the HF generator.

For process control with PC for operation systems MICROSOFT® WINDOWS® 2000 and MICROSOFT® WINDOWS® XP. With different additional functions like test logging and comfortable data storage (up to 99 storages). Set composed of WINPULS® software and infrared adapter IR 1 for interface RS 232

| Туре | WINPULS® software with infrared adapter IR 1 |
|----------|--|
| for HD | 3100 / 3200 / 3400 |
| Code No. | 3625 |

| Туре | TS 8 |
|----------|--------------------|
| for HD | 2070 / 2200 |
| | 3100 / 3200 / 3400 |
| Code No. | 531 |

| Туре | TM 100 |
|----------|--------------------|
| for HD | 3100 / 3200 / 3400 |
| Code No. | 3622 |







SONOREX TECHNIK in laboratories and pilot plants

GEEÖRDERT VOM

für Bildung

und Forschung

Bundesministerium

VORTEX[®] reactor

- Intensifying of industrial, biotechnological and chemical processes
- Degassing
- Disrupting of bacteria
- **Disinfection of liquids**
- Producing of finest polishing pastes for wafer industry
- Homogenizing

Ready-to-use reactor consisting of: Vortex reactorbloc WB and HF generator LG 2002 T



緣

Tube reactor SONOBLOC®

- intensive treatment of fibrous and bandshaped products
- Support of industrial and biotechnological processes
- Wire cleaning
- Degassing
- Disrupting of bacteria
- Acceleration of disintegration
- Dispersing of solid particles in liquids

Ready-to-use tube reactor consisting of:

Tube reactorbloc RB and HF generator LG 1001 T

SB 8-1002.01

GEFÖRDERT VOM

Bundesministerium

für Bildung und Forschung

WR 4-1503.01

| Technical Data | Vorte | ex reactorbloc - WB | Tube reactorbloc - RB | | | | |
|--|-----------|---|-----------------------|---|-----------|--|--|
| Туре | WB 4-1402 | WB 4-1503 | WB 4-1604 | RB 8-1002 | RB 8-1004 | | |
| Flow-through rate | | 1 – 50 l/min | | 1 – 100 | l/min | | |
| Internal pressure, max. | | 10 bar | | 10 b | ar | | |
| Solid particles | | < 5 mm | | - | | | |
| Power density, max. | 480 W/I | 520 W/I | 550 W/I | 500 W/I | | | |
| Power, max. | 1400 W | 1500 W | 1600 W | 1000 | W | | |
| Frequency | 25 kHz | 25 und 40 kHz | 40 kHz | 25 kHz | 40 kHz | | |
| Tube material / dimensions | | .ISI 316 Ti / dia. 139.7 × dia. 104 × 2 mm | 2.6 mm; | stainless steel AISI 316 Ti / dia. 60.3 × 3.6 mm | | | |
| Housing dimensions $(I \times w \times h)$ | 29 | 0 × 290 × 642 mm | | 260 × 150 × 990 mm | | | |
| Weight, net | | approx. 50 kg | | approx. 35 kg | | | |
| HF generator (separate) | LG 1510 T | LG 2002 | Т | LG 100 |)1 T | | |

Units are equipped with standard victaulic connection. Further connection versions on request. Separate documentation on request. RB 81-1002.01 with hose- and dust-proof housing - degree of protection IP 65.

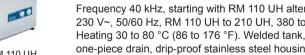
SONOREX TECHNIK industrial ultrasonic units



SONOREX TECHNIK modular programme RM is available in 6 standard sizes with 4 versions for cleaning as well as for rinsing. Once the cleaning process is defined, the units can be matched individually:

RM ... UH cleaning unit with ultrasound and heating RM ... U RM ... H rinsing unit with heating

cleaning unit with ultrasound RM ... rinsing unit without ultrasound and heating



Frequency 40 kHz, starting with RM 110 UH alternatively 25 kHz. RM 16 UH to 75 UH, 230 V~, 50/60 Hz, RM 110 UH to 210 UH, 380 to 415 V, 3-phase current~, N, PE, 50/60 Hz, 16 A. Heating 30 to 80 °C (86 to 176 °F). Welded tank, 2 mm stainless steel AISI 316 Ti. Overflow, welded one-piece drain, drip-proof stainless steel housing and a sprinkle tube (from RM 110 UH upwards).

| Internal tank dimensions (I x w x d) mm | Capacity litres | Туре | Code No. | External dimensions (I x w x h) mm | Drain ball valve | HF output W _{eff} | Heating power W | Current consump- tion A** | Weight net kg |
|--|--------------------|-----------|-------------|---|------------------------|----------------------------------|-----------------------|------------------------------------|---------------------|
| 325 × 275 × 200 | 13.0 | RM 16 UH | 8200 | 365 × 340 × 390 | G 1⁄2 | 1 × 300 | 800 | 4.8 | 16.0 |
| 480 × 300 × 300 | 30,0 | RM 40 UH | 8210 | 540 × 340 × 500 | G ¾ | 1 × 500 | 1250 | 7.7 | 26.0 |
| 580 × 500 × 300 | 60,0 | RM 75 UH | 8220 | 640 × 540 × 530 | G ¾ | 1 ×1000 | 1950 | 12.9 | 42.0 |
| 600 × 450 × 450 | 110,0 | RM 110 UH | 8230 | 780 × 550 × 800 | G 1 | 1 × 1000 | 4800 | 10.5 | 72.0 |
| 1000 × 500 × 400 | 160,0 | RM 180 UH | 8250 | 1180 × 600 × 800 | G 1 | 2 × 1000 | 7200 | 14.8 | 135.0 |
| 750 × 650 × 500 | 210,0 | RM 210 UH | 8270 | 930 × 750 × 800 | G 1 | 2 × 1000 | 7200 | 14.8 | 110.0 |
| | | | | | | | | | |

**from RM 110 pro phase

Models RM 112 to 212 with round tank corners and oblique bottom. Models ZM 112 to 212 with a separate HF generator, multiple-frequency ultrasound at the bottom and at the side, specification like RM 112.

| 57820 e/2012-03 | | |
|---|---|-----------------------------------|
| All units are CE marked. Illustrations exemplarily, not to scale | Subject to technical alterations without notice. Decoration products are not included in delivery. | The general delivery terms apply. |

BANDELIN www.bandelin.com info@bandelin.com

60 years of experience in ultrasound

BANDELIN electronic GmbH & Co. KG Heinrichstraße 3 – 4 • 12207 Berlin GERMANY Phone: +49 30 768800 • Fax: +49 30 7734699